



# NOSTALGIA

TOWER 1 - FLOOR PLANS

















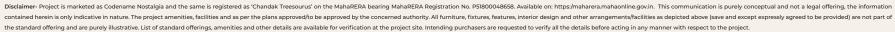
### **GROUND FLOOR**

\_\_\_\_\_













### PODIUM 2<sup>ND</sup> TO 6<sup>TH</sup> & 8<sup>TH</sup>



TOWER 1						
FLAT NO.	1	2	3	4	5	6
RERA CARPET AREA	689 sq.ft.	682 sq.ft.	1005 sq.ft.	966 sq.ft.	672 sq.ft.	668 sq.ft.
ADDITIONAL AREA	55 sq.ft.	56 sq.ft.	63 sq.ft.	63 sq.ft.	50 sq.ft.	50 sq.ft.
TOTAL AREA	744 sq.ft.	738 sq.ft.	1068 sq.ft.	1029 sq.ft.	722 sq.ft.	718 sq.ft.



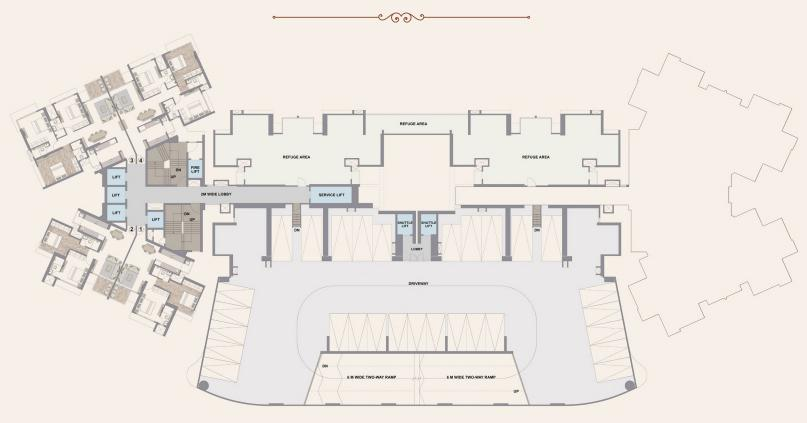








### REFUGE PLAN - 7TH FLOOR



TOWER 1						
FLAT NO.	1	2	3	4		
RERA CARPET AREA	689 sq.ft.	682 sq.ft.	1005 sq.ft.	966 sq.ft.		
ADDITIONAL AREA	55 sq.ft.	56 sq.ft.	63 sq.ft.	63 sq.ft.		
TOTAL AREA	744 sq.ft.	738 sq.ft.	1068 sq.ft.	1029 sq.ft.		











### PODIUM - 9TH FLOOR



TOWER 1						
FLAT NO.	1	2	3	4	5	6
RERA CARPET AREA	689 sq.ft.	682 sq.ft.	1005 sq.ft.	966 sq.ft.	672 sq.ft.	668 sq.ft.
ADDITIONAL AREA	55 sq.ft.	56 sq.ft.	63 sq.ft.	63 sq.ft.	50 sq.ft.	50 sq.ft.
TOTAL AREA	744 sq.ft.	738 sq.ft.	1068 sq.ft.	1029 sq.ft.	722 sq.ft.	718 sq.ft.













## TYPICAL PLAN TOWER - 1

FLAT NO.	RERA CARPET AREA	ADDITIONAL AREA	TOTAL AREA
1	689 sq.ft.	55 sq.ft.	744 sq.ft.
2	682 sq.ft.	56 sq.ft.	738 sq.ft.
3	1005 sq.ft.	63 sq.ft.	1068 sq.ft.
4	966 sq.ft.	63 sq.ft.	1029 sq.ft.
5	672 sq.ft.	50 sq.ft.	722 sq.ft.
6	668 sq.ft.	50 sq.ft.	718 sq.ft.
7	955 sq.ft.	64 sq.ft.	1019 sq.ft.
8	676 sq.ft.	55 sq.ft.	731 sq.ft.

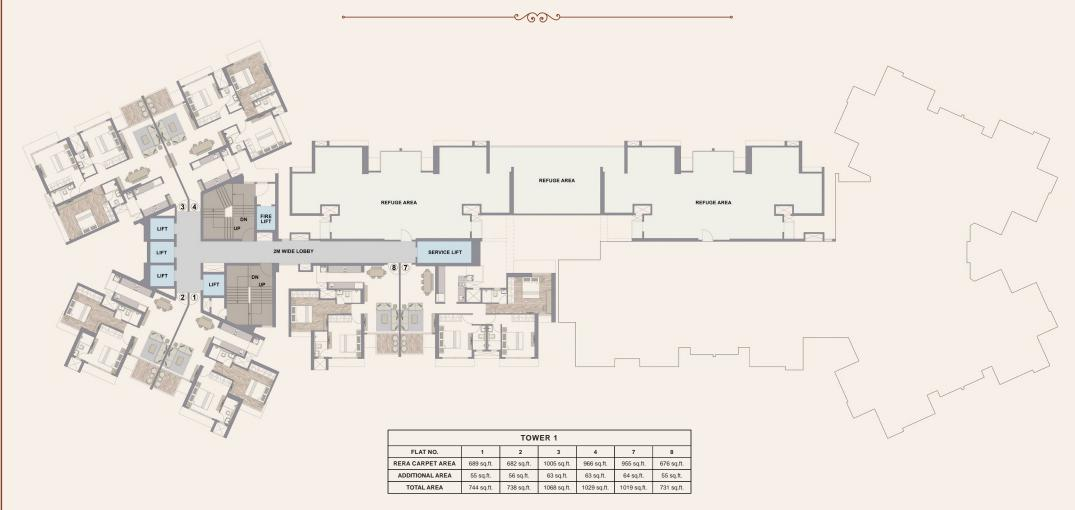








### REFUGE PLAN - TYPICAL 14TH & 21ST, 28TH, 35TH FLOOR





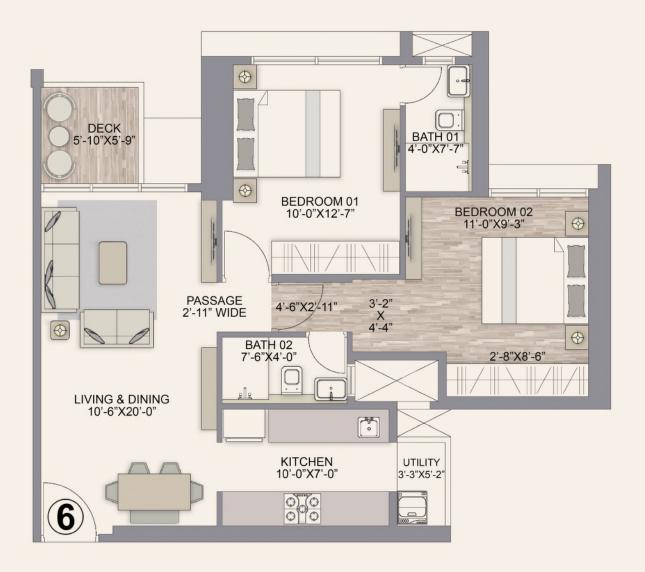


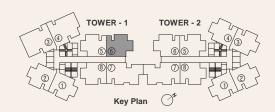






### 2 BHK - 718 SQ.FT.\*



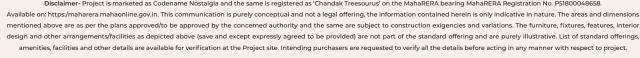


RERA CARPET AREA	ADDITIONAL AREA	TOTAL AREA
SQ.FT	SQ.FT	SQ.FT
668	50	718







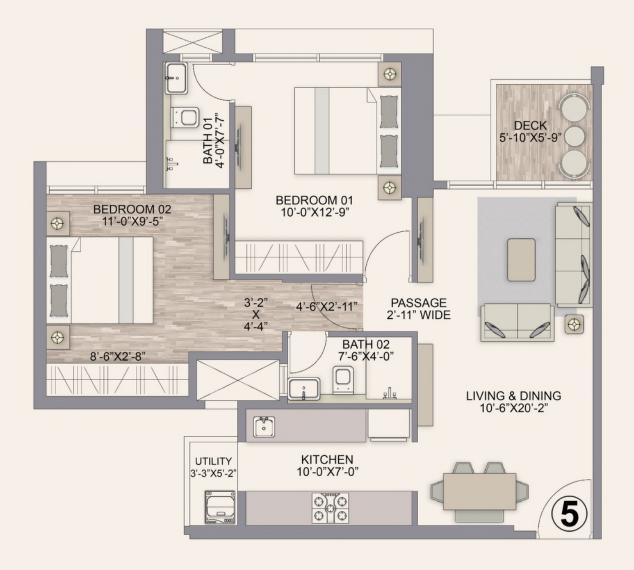


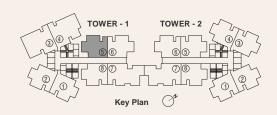






### 2 BHK - 722 SQ.FT.\*






RERA CARPET AREA	ADDITIONAL AREA	TOTAL AREA
SQ.FT	SQ.FT	SQ.FT
672	50	722







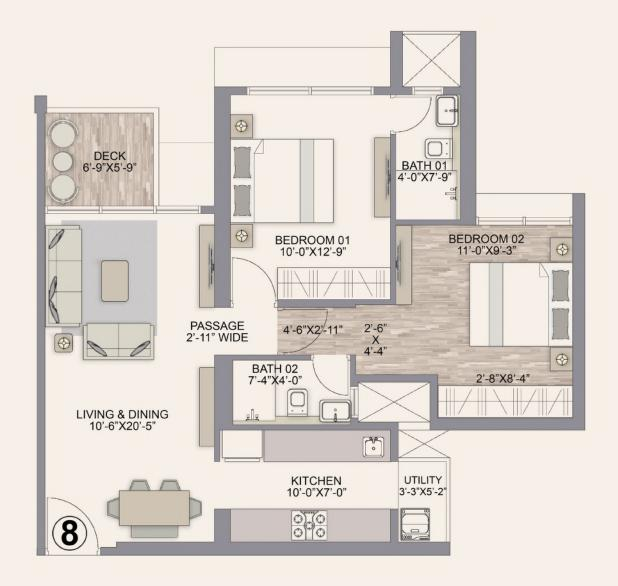


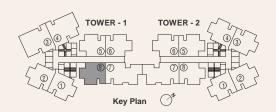






### 2 BHK - 731 SQ.FT.\*

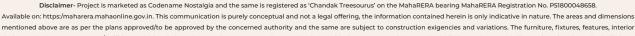


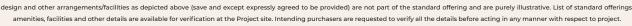


RERA CARPET AREA	ADDITIONAL AREA	TOTAL AREA
SQ.FT	SQ.FT	SQ.FT
676	55	731



Plan Not To Scale





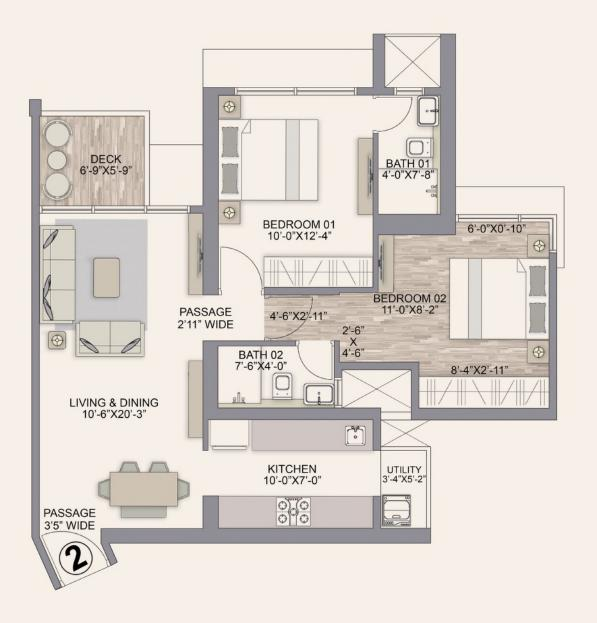


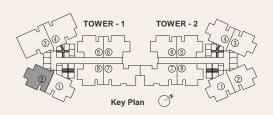






### 2 BHK - 738 SQ.FT.\*





	RERA CARPET AREA	ADDITIONAL AREA	TOTAL AREA
Г	SQ.FT	SQ.FT	SQ.FT
	682	56	738



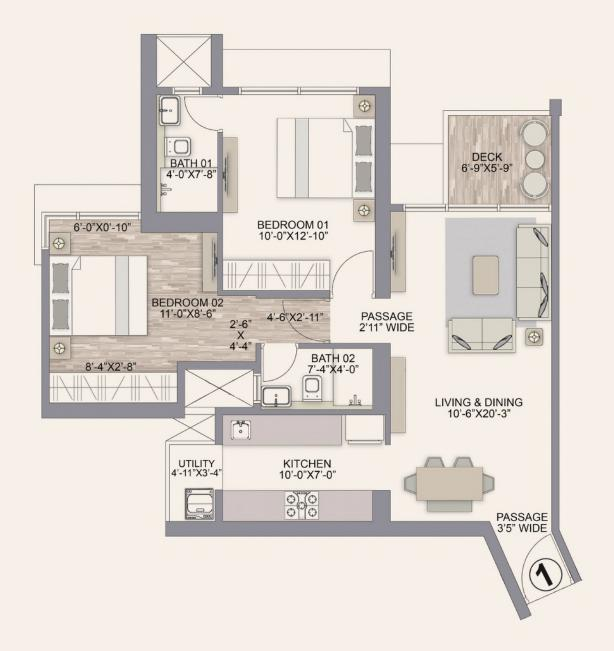
Plan Not To Scale

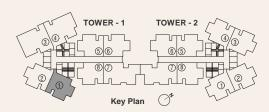






### 2 BHK - 744 SQ.FT.\*





RERA CARPET AREA	ADDITIONAL AREA	TOTAL AREA
SQ.FT	SQ.FT	SQ.FT
689	55	744



Plan Not To Scale

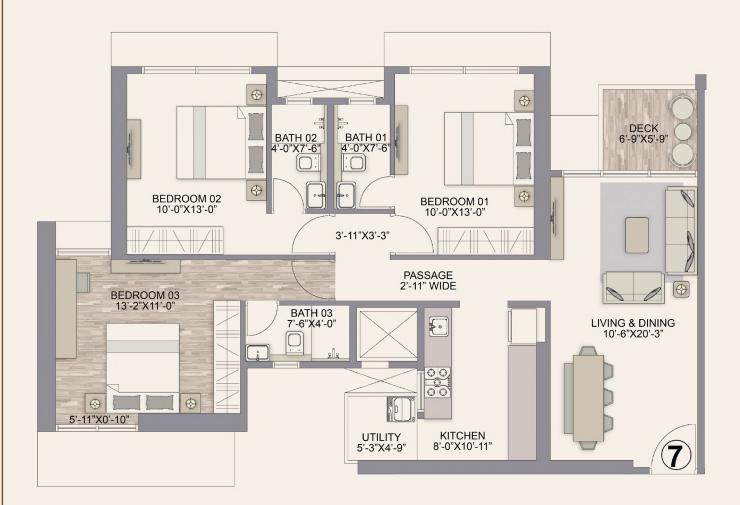


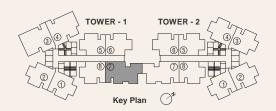
es, interior I offerings, project.





### 3 BHK - 1019 SQ.FT.\*





RERA CARPET AREA	ADDITIONAL AREA	TOTAL AREA
SQ.FT	SQ.FT	SQ.FT
955	64	1019



Plan Not To Scale

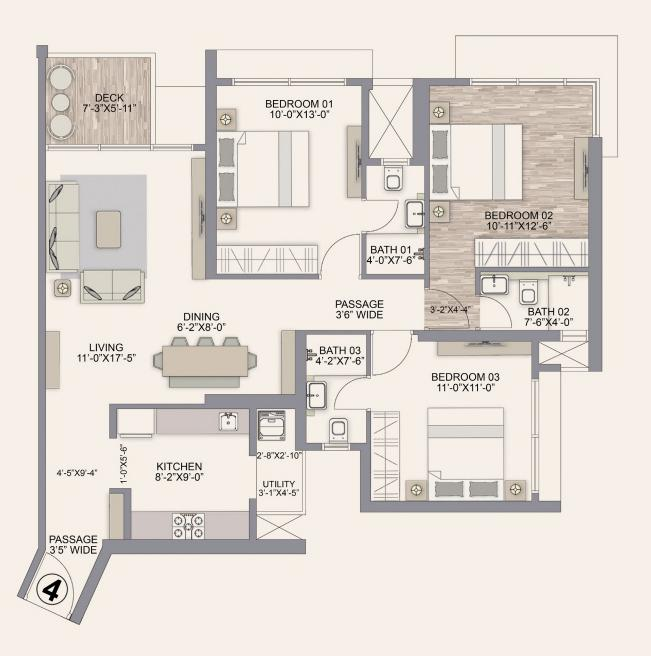


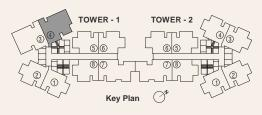
rior egs,





### 3 BHK - 1029 SQ.FT.\*



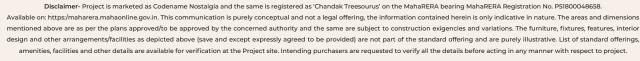


RERA CARPET AREA	ADDITIONAL AREA	TOTAL AREA
SQ.FT	SQ.FT	SQ.FT
966	63	1029







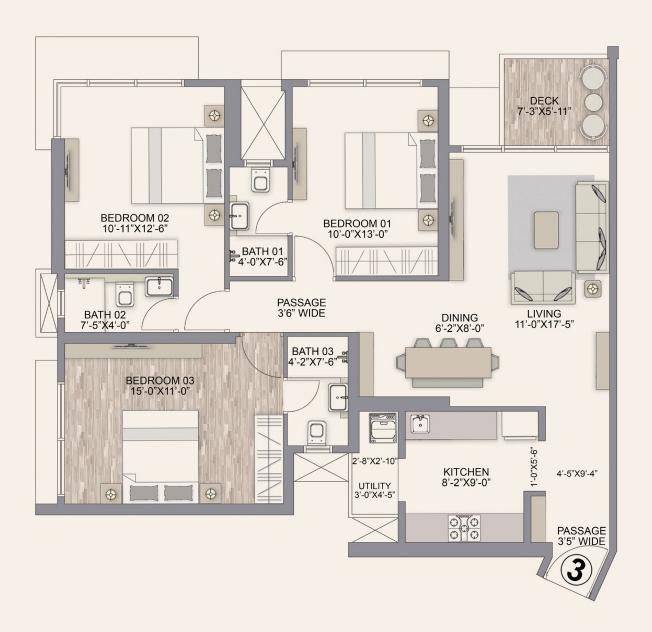


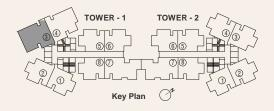






### 3 BHK - 1068 SQ.FT.\*





RERA CARPET AREA	ADDITIONAL AREA	TOTAL AREA
SQ.FT	SQ.FT	SQ.FT
1005	63	1068







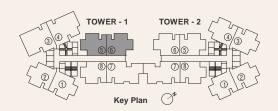






### 5 & 6 JODI - 1451 SQ.FT.\*





RERA CARPET AREA	ADDITIONAL AREA	TOTAL AREA
SQ.FT	SQ.FT	SQ.FT
1348	103	1451



Plan Not To Scale



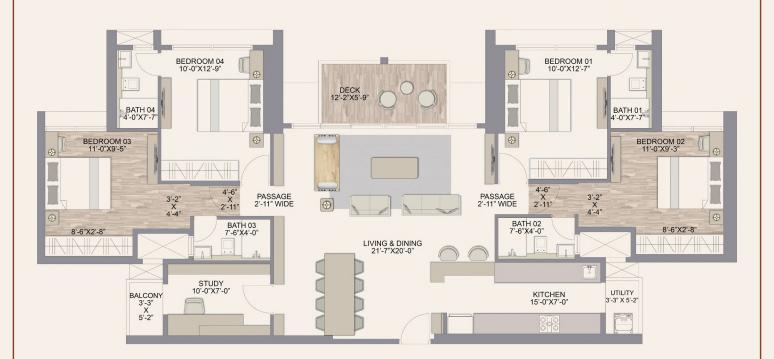


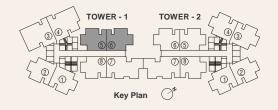


### 5 & 6 JODI - 1451 SQ.FT.\*

#### WITH SWING







RERA CARPET AREA	ADDITIONAL AREA	TOTAL AREA
SQ.FT	SQ.FT	SQ.FT
1348	103	1451



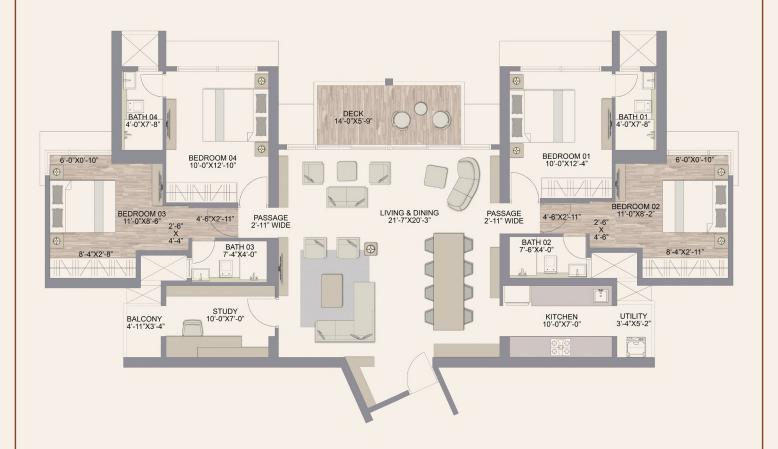


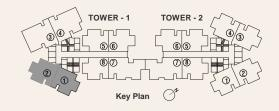






### 1 & 2 JODI - 1495 SQ.FT.\*





RERA CARPET AREA	ADDITIONAL AREA	TOTAL AREA
SQ.FT	SQ.FT	SQ.FT
1381	114	1495





design and other arrangements/facilities as depicted above (save and except expressly agreed to be provided) are not part of the standard offering and are purely illustrative. List of standard offerings amenities, facilities and other details are available for verification at the Project site. Intending purchasers are requested to verify all the details before acting in any manner with respect to project





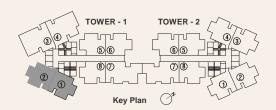


### 1 & 2 JODI - 1495 SQ.FT.\*

#### WITH SWING







RERA CARPET AREA	ADDITIONAL AREA	TOTAL AREA
SQ.FT	SQ.FT	SQ.FT
1381	114	1495



Plan Not To Scale



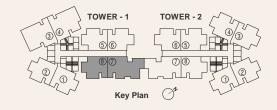






#### FURNITURE OPTION - 01





RERA CARPET AREA	ADDITIONAL AREA	TOTAL AREA
SQ.FT	SQ.FT	SQ.FT
1639	122	1761



Plan Not To Scale



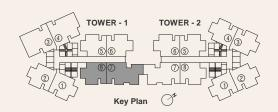






#### FURNITURE OPTION - 01 WITH SWING





RERA CARPET AREA	ADDITIONAL AREA	TOTAL AREA
SQ.FT	SQ.FT	SQ.FT
1639	122	1761



Plan Not To Scale





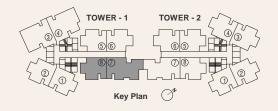
<u></u>





#### FURNITURE OPTION - 02





RERA CARPET AREA	ADDITIONAL AREA	TOTAL AREA
SQ.FT	SQ.FT	SQ.FT
1639	122	1761



Plan Not To Scale








#### FURNITURE OPTION - 02 WITH SWING





RERA CARPET AREA	ADDITIONAL AREA	TOTAL AREA
SQ.FT	SQ.FT	SQ.FT
1639	122	1761



Plan Not To Scale



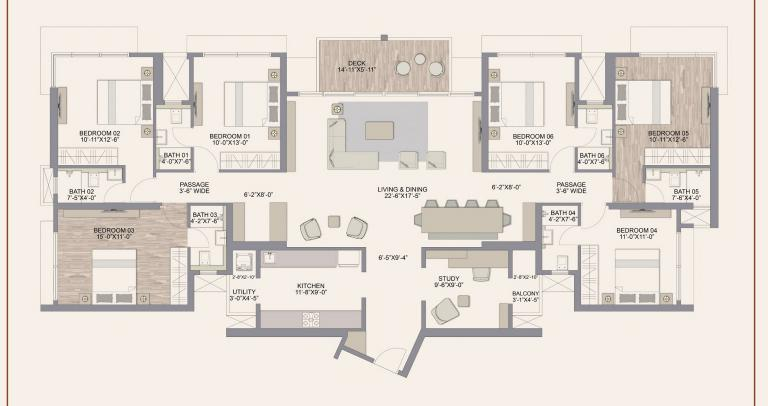


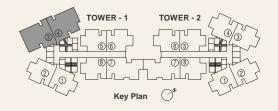
<u></u>





### 3 & 4 JODI - 2113 SQ.FT.\*



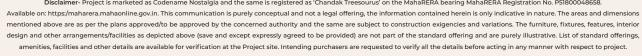


RERA CARPET AREA	ADDITIONAL AREA	TOTAL AREA
SQ.FT	SQ.FT	SQ.FT
1984	129	2113













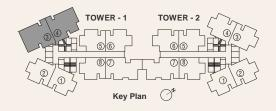


### 3 & 4 JODI - 2113 SQ.FT.\*

#### WITH SWING







RERA CARPET AREA	ADDITIONAL AREA	TOTAL AREA
SQ.FT	SQ.FT	SQ.FT
1984	129	2113









